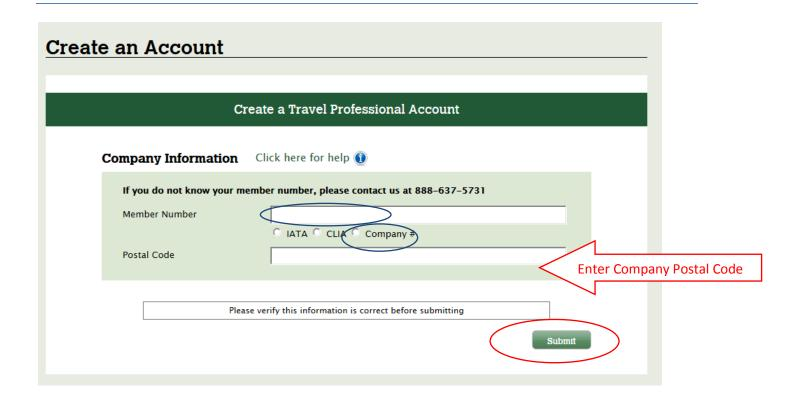
STEP BY STEP INSTRUCTIONS TO CREATE YOUR ACCOUNT FOR THE FIRST TIME

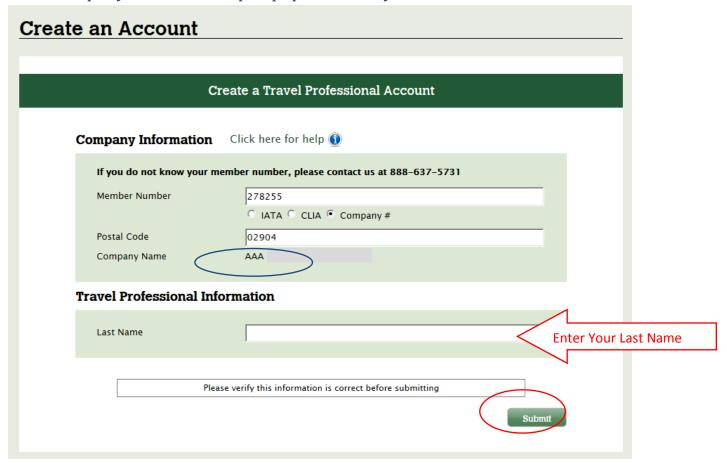
IF YOU SET UP AN ONLINE ACCOUNT PREVIOUSLY TO ACCESS THE PASSENGER PORTAL YOU DO NOT NEED TO CREATE A NEW ONE. SCROLL TO THE BOTTOM OF THE PAGE FOR INSTRUCTIONS ON HOW TO LOG BACK IN TO YOUR ACCOUNT

STEP1: Enter your Postal Code in the box below & click the Submit button Your Member number and company will be pre-populated for you.



STEP2: Enter your Last Name & click the Submit button

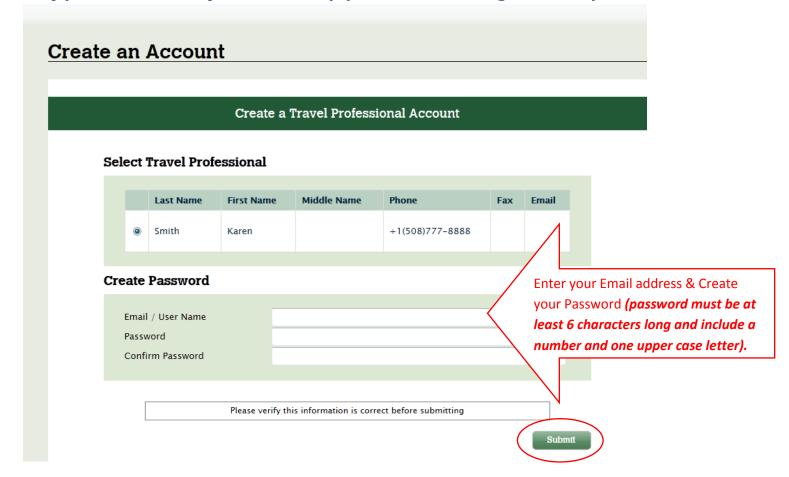
Your Company Name will be pre-populated for you.



STEP3: Enter / Verify your Email Address & Create your Password.

Click the Submit button

Keep your username & password handy, you will use it to log back in to your account.

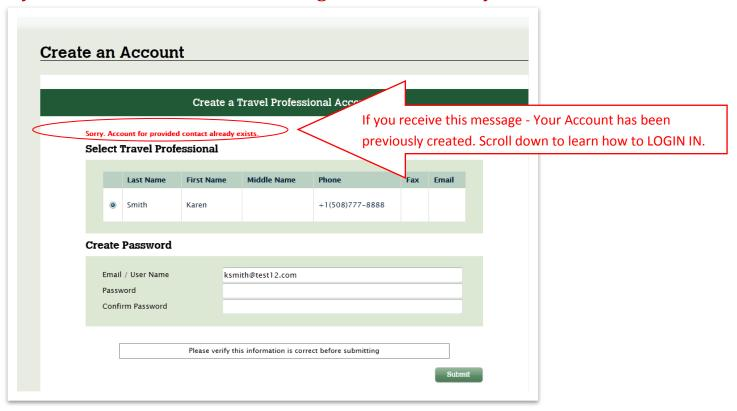


STEP4: CONGRATULATIONS! You have successfully created your Account.

Keep your username & password handy, you will use it to log back in to your account.

You now have Access to the Gateway for Travel Professionals!

If you receive the below error message: You have already created an Account



STEP BY STEP INSTRUCTIONS – HOW TO LOG BACK IN TO YOUR ACCOUNT AFTER IT HAS BEEN CREATED

STEP1: CLICK ON: https://my.aaamcv.com/Gateway/User/SignIn

Sign In	
Sign In to Collette Vacations	
Enter Your Sign In Information	
Email/Username Email/Username	Enter the Email Address and
Password Password	Password you used to create your account.
Forgot your username or password?	
Sign In	

STEP2: You have successfully Signed in to Your Account.

Keep your username & password handy, you will use it to log back in to your account.

You now have Access to the Gateway for Travel Professionals!